PRODUCT SPECIFICATIONS

SB60/SB60HB Biltmore Radiant Wood Burning Fireplace





DIMENSIONS

Actual size: $44\frac{1}{2}$ " W x $59\frac{1}{4}$ " H x $27\frac{1}{2}$ " D x $28\frac{1}{8}$ " RW (1130 mm x 1505 mm x 699 mm x 727 mm)

Viewing area: $36'' \text{ W} \times 28\frac{1}{2}'' \text{ H} (1026 \text{ sq. in.})$

(914 mm X 724 mm, 6620 cm²) Framing Dimensions: $51\frac{1}{2}$ " W x $59\frac{3}{4}$ " H x $28\frac{1}{2}$ " D

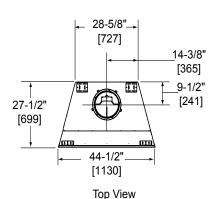
(1308 mm x 1518 mm x 724 mm)

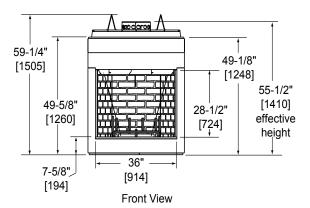
STANDARD FEATURES

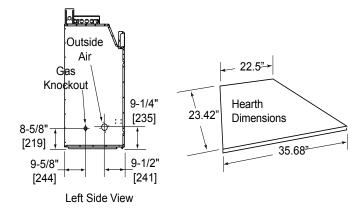
- Clean face design enables non-combustible finishing materials to be applied up to firebox opening
- Impressive, masonry-style traditional or herringbone molded brick panels
- Powder coated finish
- Safety firescreen
- Dual gas knockouts
- Steel grate
- Outside air kit standard
- Attic insulation shield standard
- UL/ULC Listed

OPTIONAL FIELD INSTALLED ACCESSORIES

- Bi-fold glass doors with Black trim (DM6036)
- Grand Vista cabinet style mesh doors with Black trim (GV60BK)
- Contour cabinet style mesh doors with Black trim (CONTOUR60BK)
- SL1100 series termination caps (SL400 for Canada)
- 4" insulated flex duct for outside air (ID4)
- 4" uninsulated flex duct for outside air (UD4)
- Chimney air kit (CAK5A)(required in Canada)
- Gas logs available







Framing dimensions in illustrations accommodate 1/2" finishing material.

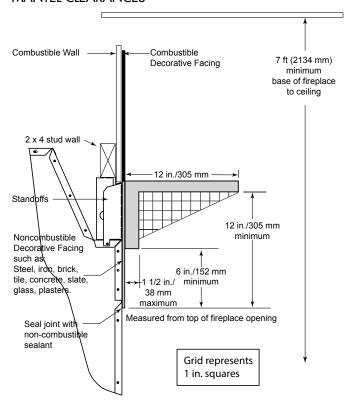
149 Cleveland Drive, Paris, Kentucky 40361 www.monessenhearth.com See back for more technical information.

PRODUCT SPECIFICATIONS

SB60/SB60HB Biltmore Radiant Wood Burning Fireplace



MANTEL CLEARANCES



TECHNICAL SPECIFICATIONS

- Flue series: SL1100 series pipe (SL400 for Canada)
- Flue size: 11" (279 mm) inner; 13" (330 mm) outer
- Clearance to flue: 2" (51 mm)
- Firestop framing: 17" x 17" (432 mm x 432 mm)
- Minimum flue height: 18' (5.5 m)
- Maximum flue height: 90' (27.4 m)
- Minimum height with single offset/return: 18.5' (5.6 m)
- Minimum height with double offset/return: 24' (7.3 m)
- Minimum hearth size: 20" D x 66" L (508 mm x 1676 mm)
- UL/ULC design certified

CLEARANCES

- Clearance to fireplace: 11/2" (38 mm)
- Maximum mantel depth: 12" (305 mm) from top of

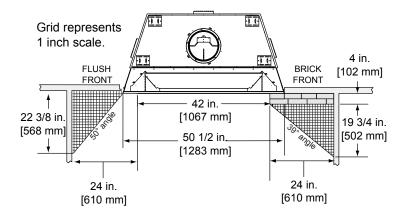
fireplace opening

- Minimum mantel height: 6" (152 mm) from top of fireplace opening
- Adjacent combustible sidewalls: minimum 24" (610 mm) from

fireplace opening

• Mantel leg, surround, stub wall, whether combustible or non-combustible may be constructed as shown in the second drawing.

SURROUND, STUB WALL, MANTEL LEG CLEARANCES











A Brand of Vermont Castings Group 149 Cleveland Drive, Paris, Kentucky 40361 www.monessenhearth.com

To avoid personal injury or property damage, the product described by this brochure must be installed, operated and maintained in strict compliance with the instructions packaged with the product and all applicable building or fire codes. Contact local building or fire officials about restrictions and installation inspection requirements. All photographs and drawings on this brochure are for illustrative purposes only and are not intended for, nor should they be used as a substitute for the instructions packaged with the unit. Appearance and specifications of the product are subject to change without notice. © 2015 Vermont Castings Group 0515 v1