# Montecito™

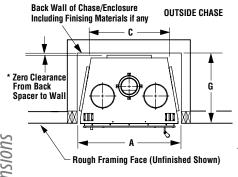
# **EPA Wood Burning Fireplaces Specifications**

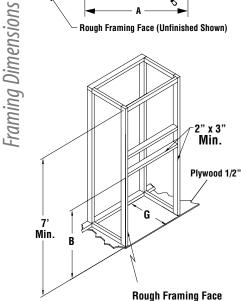
PRODUCT REFERENCE INFORMATION Model: Monte, Cat. No. H4841		
Weight	300 lbs	
Height	36"	
Width	36"	
Depth	24-1/2"	
Firebox W x H x D measured in front	22" x 11- 3/4" x 12"	
Chimney weight ASHT* (6" dia)	6.25 lb/ft.	
Chimney weight AC* (6" dia.)	3.25 lb/ft.	

\*Available from Security Chimneys™

FRAMING DIMENSIONS Fireplace Opening Width		
A	36-1/4"	921 mm
В	42"	1067 mm
C	30-1/16"	764 mm
D	13-1/2"	343 mm
E	77"	1956 mm
F	37-1/2"	953 mm
G	*24-1/2"	603 mm
J	53-3/4"	1365 mm

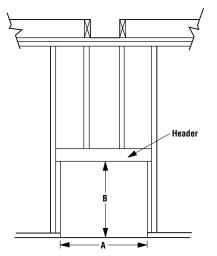
Total depth is 25 inches including the back spacer minus 1/2 inch for drywall to be flush with the facing





(dimension includes finish material inside framing, if any)

**Corner Installation** 19-19/32 -20-1/2



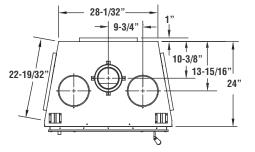
## Intertek

Listing Information

Fireplace Dimensions

These fireplaces have been tested and listed by ITS - Listing mark, Warnock Hersey to ULC-S610 & UL-127.

> Report No. 307-4084 EPA Cert. No. 537



#### Notes

Diagrams, illustrations and photographs are not to scale - consult installation instructions. Product designs, materials, dimensions, specifications, colors and prices are subject to change or discontinuance without notice.

All framing dimensions calculated for 1/2" dry wall at the fireplace face. If sheathing the chase or finishing with other thickness materials, calculations will need to be made.

\* The fireplace must not be in contact with any insulation or loose filling material. Cover the insulation with drywall panels around the fireplace.

#### PARTS REQUIRED

- 6" diameter chimney \* Model ASHT+,
  5-2100+, HT6000+, HT6103+ or AC manufactured by Security Chimneys International
  only, including:
   Chimney lengths
   Elbows (where necessary)
   Associated components as per these
  installation instructions
  Decorative Door Required
  (Order Separately)
   Available in black, gold or brushed nickel
  Front Facade kit Required
- Front Facade kit Required (Order Separately) Available in black, brushed nickel
- or hammered steel

17-3/4"

<del><-</del>12-3/4-<del>></del>

<del><−</del>15-1/2"<del>-></del>

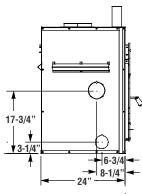
- UZY5 blower (included)
  VRUW Blower Speed Control (included)
- Outside air kit (Included)

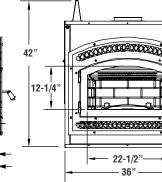
## **OPTIONAL EQUIPMENT**

- **Additional Equipment** 
  - AC Chimney Adaptor \*
    (required if using AC Chimney)
    AC chimney outside air kit
    Gravity venting system
    Rigid firescreen

\*Available from Security Chimneys™

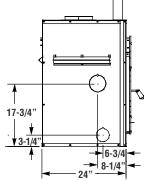
Page 1 of 2



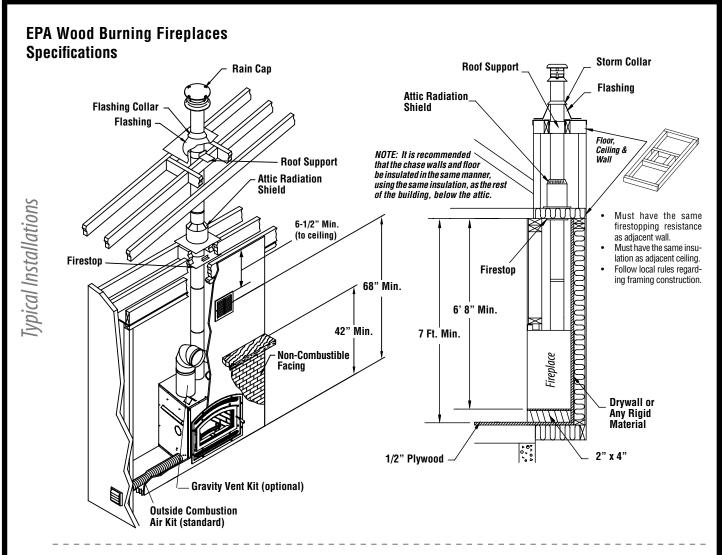




36-1/16"



P/N 900175-00 REV. NC 12/2013



### **CLEARANCE TO COMBUSTIBLES**

The following clearances meet the minimum requirements for a safe installation:

Side wall: 17" (324 mm) measured from the fireplace side.

**Ceiling:** 6' 8" (2032 mm) measured from the base of the fireplace.

#### Fireplace enclosure:

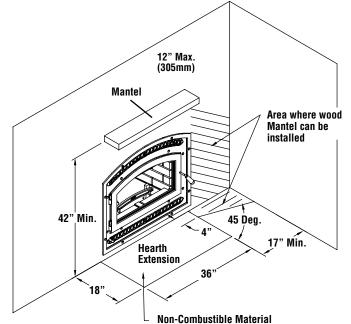
**Bottom**: 0" **Side**: 0" to

Side: 0" to spacer Back: 0" to spacer

**Top:** Do not fill the space above the fireplace with any material (Except the wood framing)

**Chimney:** 2" (50 mm)

**Mantel:** 42" (1067 mm) measured from the base of the fireplace.



Printed in U.S.A. © 2013 IHP LLC **P/N 900175-00 REV. NC 12/2013** 

