FIREPLACES





ASCENT 36 DIRECT VENT GAS FIREPLACE



Ascent[™]36

Napoleon's Ascent[™] 36 adds ambiance to any room and is perfect for builders and homeowners alike. The shallow depth allows for versatile installations where space is at a premium and is also ideal for corner applications. The clean face design of the Ascent 36 maximizes the viewing area so the realistic flames and hand painted PHAZER® log set are enjoyed to their fullest.

Product Features

- Exclusive PHAZER° log set and glowing ember bed are the most realistic in the industry
- Clean face design with no louvres
- Pan style burner
- Flex connector complete with shut off (Electronic ignition system only)
- · Standard safety screen
- Millivolt or Electronic ignition systems available
- Optional MIRRO-FLAME Porcelain Reflective Radiant Panels
- Optional decorative Heritage front, Zen front or 2" trim kit
- Optional remote control
- · Optional blower kit



Features/Options/Accessories







Heritage Decorative Front

Zen Decorative Front

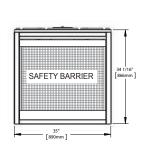
2" Trim Kit

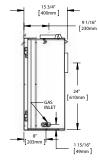


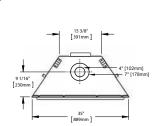


MIRRO-FLAME Porcelain Reflective Radiant Panels

Convenient Remote Control









Napoleon®, leaders in design & technology have developed safety screens with aesthetically pleasing designs for every gas appliance to ensure ultimate safety and peace of mind for your family.

ı	Model	BTU's (Input)	Venting 4″ & 7″	Height		Width		Depth		Efficiency		Blower
				Actual	Framing	Actual	Framing	Actual	Framing	EnerGuide	Steady State	
	B36	18,000	Top/Rear	34 1/16"	34 3/4"	35"	35 1/2"	15 3/4"	16"	74.5%	76.3%	Optional

Certified under Canadian and American National Standards

Figures may vary with individual conditions such as floor plan layout, insulation value/heat loss of the house and geographical location.

Tel: 705-721-1212 Fax: 705-722-6031

napoleonfireplaces.com

Consult your owner's manual for complete installation instructions, accurate framing dimensions and proper clearances to combustible material. Check all local and national building codes and gas regulations. All specifications are subject to change without notice due to on-going product improvements. Products may not be exactly as shown. Napoleon" is a registered trademark of Wolf Steel Ltd. © Wolf Steel Ltd.





24 Napoleon Road, Barrie, Ontario, Canada L4M 0G8 103 Miller Drive, Crittenden, Kentucky, USA 41030 7200 Trans Canada Highway, Montreal, Quebec, Canada H4T 1A3









Authorized Dealer

FIREPLACES



Ascent X 36 shown with sandstone decorative brick panels

AVAILABLE NOW



ASCENT X 36
DIRECT VENT GAS FIREPLACE



Ascent[™]X 36

Napoleon's Ascent'X 36 enhances ambiance in any room with the most industry realistic, exclusive PHAZER° log set and glowing ember bed. The clean face design of the Ascent"X 36 maximizes optimal viewing to ensure your new fireplace is enjoyed to the fullest. With a multitude of designer options the Ascent"X 36 allows you to match your current home decor and can create a beautiful focus point in any room.

Product Features

- Exclusive PHAZER° log set and glowing ember bed are the most realistic in the industry
- Clean face design with no louvres
- · Pan style burner
- Flex connector complete with shut off (Electronic ignition system only)
- · Standard safety screen
- Millivolt or Electronic ignition systems available
- Optional MIRRO-FLAME Porcelain Reflective Radiant Panels
- Optional decorative panels (x3)
- · Optional wrought iron decorative front
- Optional decorative front or 2" trim kit
- · Optional remote control
- · Optional blower kit



Features/Options/Accessories







Heritage Decorative Front

Zen Decorative Front

2" Trim Kit









Decorative Brick Panels Porcelain Reflective Radiant Panels, Herringbone, Sandstone and Newport

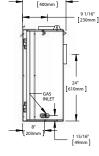


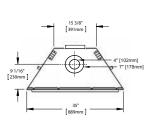




Napoleon®, leaders in design & technology have developed safety screens with aesthetically pleasing designs for every gas appliance to ensure ultimate safety and peace of mind for your family.

SAFETY BARRIER		34 1/16" [866mm
----------------	--	--------------------





Convenient Remote Control

	Model	BTU'S (Input)	Top/Rear Venting	Height		Front Width		Depth		Glass Size		Efficiency
l				Actual	Framing	Actual	Framing	Actual	Framing	Height	Width	EnerGuide
ſ	GX36	26,000	4" & 7"	34 1/16"	35"	35"	35 1/2"	15 3/4"	16"	23 11/16"	37 11/16"	70.1%

Certified under Canadian and American National Standards

Figures may vary with individual conditions such as floor plan layout, insulation value/heat loss of the house and geographical location.

Tel: 705-721-1212 Fax: 705-722-6031

napoleonfireplaces.com

Consult your owner's manual for complete installation instructions, accurate framing dimensions and proper clearances to combustible material. Check all local and national building codes and gas regulations. All specifications are subject to change without prior notice due to on-going product improvements. Products may not be exactly as shown. Napoleon" is a registered trademark of Wolf Steel Ltd. © Wolf Steel Ltd.





24 Napoleon Road, Barrie, Ontario, Canada L4M 0G8 103 Miller Drive, Crittenden, Kentucky, USA 41030 7200 Trans Canada Highway, Montreal, Quebec, Canada H4T 1A3









Authorized Dealer

